

## **Task Title: Compare Hotel Room Size**

OALCF Cover Sheet - Learner Copy

Learner Name:		 
Date Started:		
Date Completed:		
Successful Completion:	Yes No	
Goal Path:	Employment	Apprenticeship
Secondary School	Post Secondary	Independence

**Task Description:** The learner will use floor plans and dimensions to calculate and compare hotel room sizes.

## Main Competency/Task Group/Level Indicator:

• Understand and Use Numbers/Use measures/C3.2

### **Materials Required:**

- Pen/pencil and paper and/or digital device
- Calculator or digital device with calculator function

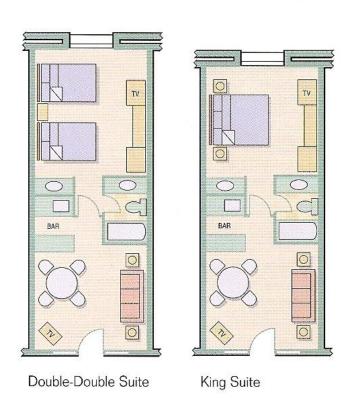
Task Title: CompareHotelRoomSize\_EI\_C3.2

# Learner Information

When travelling or booking hotel rooms it is important to know the size of the room so you can book the space that you need.

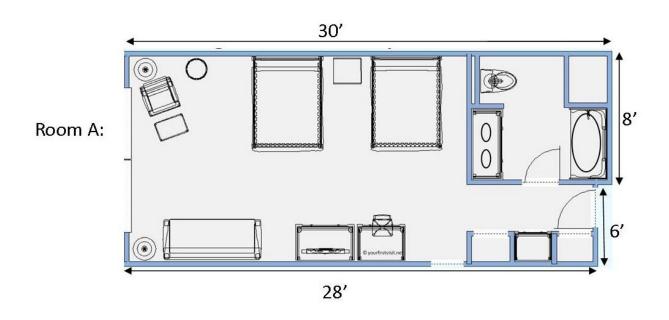
#### Work Sheet

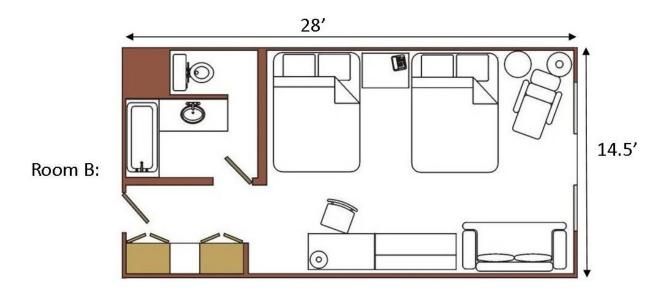
Task 1: Calculate what the square foot difference is between the "Double-Double Suite" and the "King Suite" shown here. Both rooms are 14' wide. The Double-Double Suite is 35' long, and the King Suite is 29' long.



Answer:

Task 2: Using the floor plans for Room A and Room B, determine which hotel room is larger, and by how many square feet.





Task Title: CompareHotelRoomSize_EI_C3.2	
Answer:	